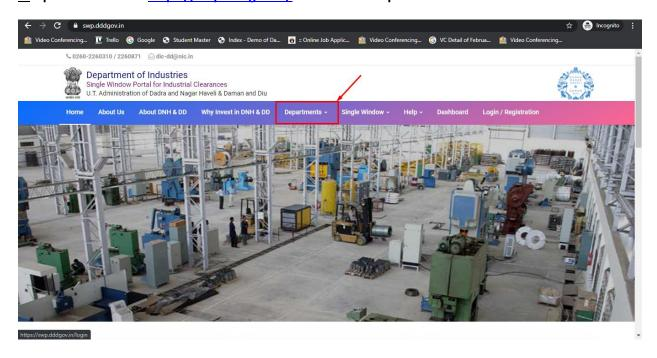
License for Contractors under provision of The Contracts Labour(R & A) Act, 1970

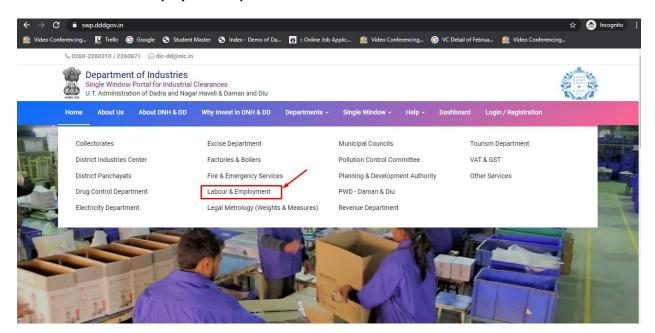
| 1 | Name of Approval / NoC/ License/ Registration | License for Contractors under provision of The Contracts Labour (R & A) Act, 1970 |
|----|---|--|
| 2 | Competent Authority | Labour Department |
| 3 | Applicability Criteria | Every Contractor who employed 50 or more workers on any day of the preceding 12 months |
| 4 | Stage | Pre-operation |
| 5 | Timelines | 20 days |
| 6 | Documents Required | 1.Form-V issued by Principal Employer |
| | | 2.Application should be submitted in triplicate in FORM IV |
| | | 3. Copy of certification of Registration of Principal Employer |
| 8 | Procedure for getting license | Visit Single Desk Portal & register Fill in the application form IV Pay the fees along with security deposit online Approval by the Authority. Download the Certificate in FORM VI. |
| 9 | Fee & Mode of payment | If the number of workmen proposed to be employed on contract any day License Fee: Less than 20 workers : Not Eligible for license From 20 to 50 workers - Rs.113/- From 51 to 100 workers - Rs.225/- From 101 to 200 workers - Rs.450/- From 201 to 400 workers - Rs.900/- More than 400 workers - Rs.1125/- Security Fee for individual - 270 per worker |
| 10 | Validity of License | The License issued shall be valid for 1 years. |

<u>User Guide for online filing of License for Contractors under provision of The</u> <u>Contracts Labour (R & A) Act,1970</u>

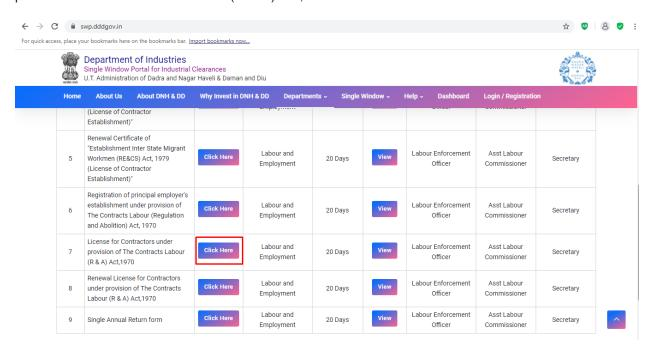
1. Open the website: https://swp.dddgov.in/ and click on Department menu.



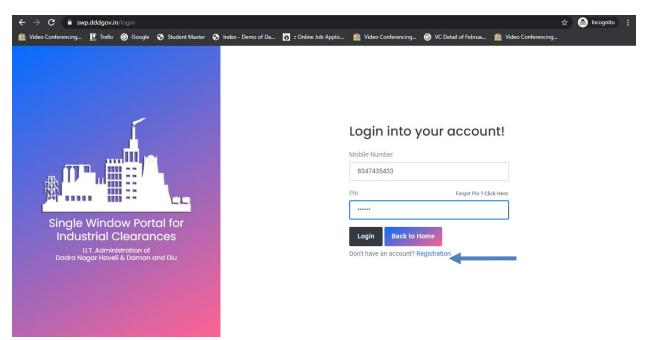
2. Click on Labour & employment Department from the menu.



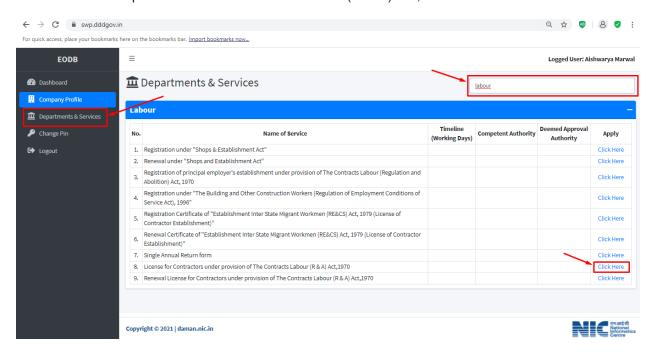
3. From the Department's page, click on "Click here" for the License for Contractors under provision of The Contracts Labour (R & A) Act,1970.



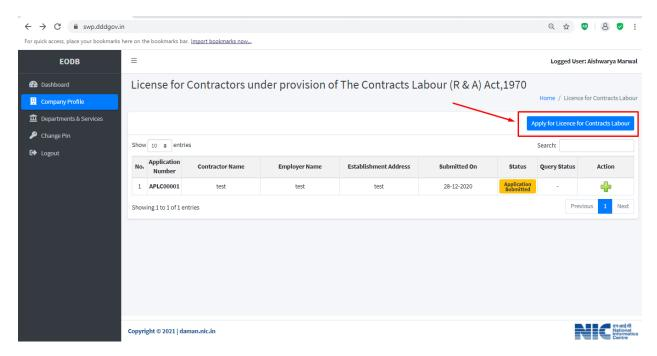
4. Enter your mobile number and the pin which was generated on your mobile number to login.



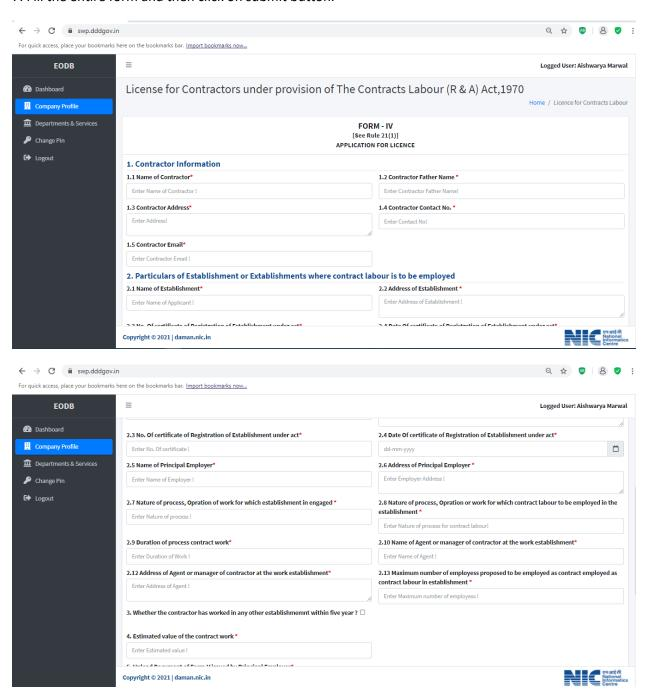
5. After login, click on Department & Services and on the search bar type "Labour". For the "License for Contractors under provision of The Contracts Labour (R & A) Act, 1970" click on "click here".

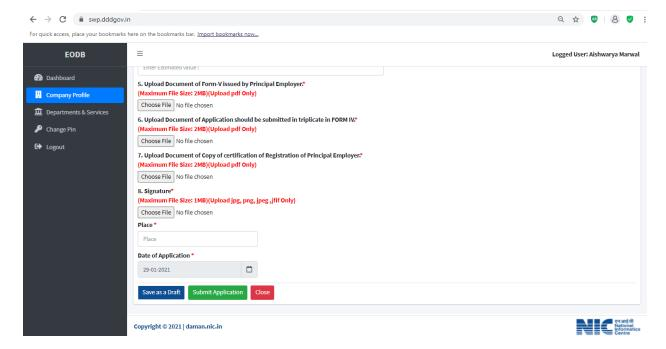


6. Click on "apply for License for Contract Labour Act".

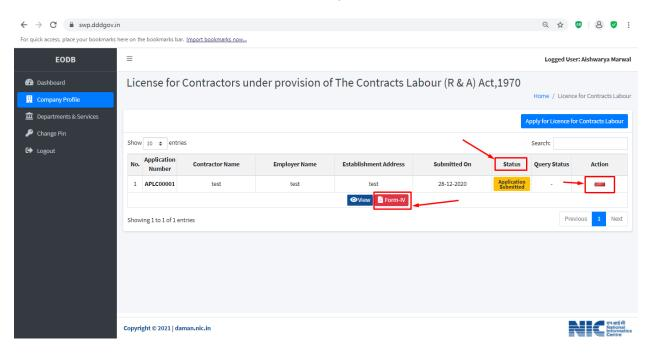


7. Fill the entire form and then click on submit button.

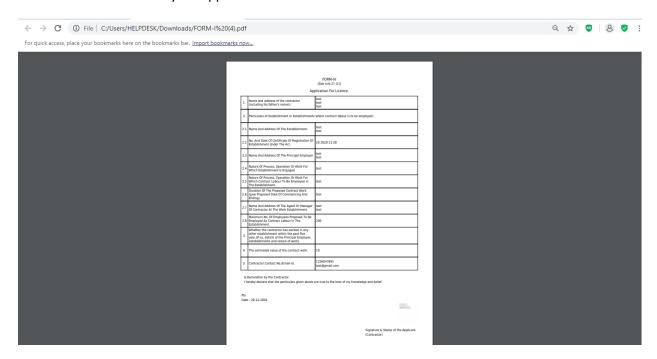




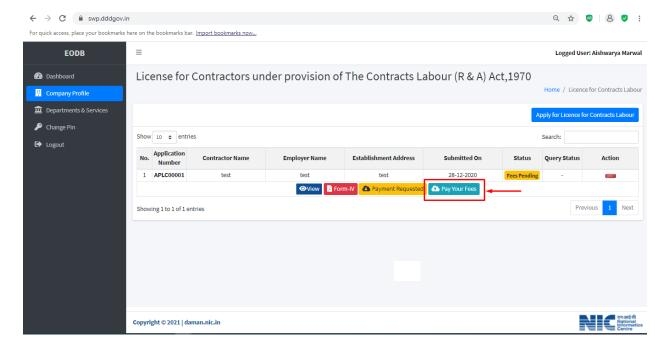
7. after clicking on submit button, you can see the tracking status of your application, Query Status and Action. Click on Action Button to view or to download your form.



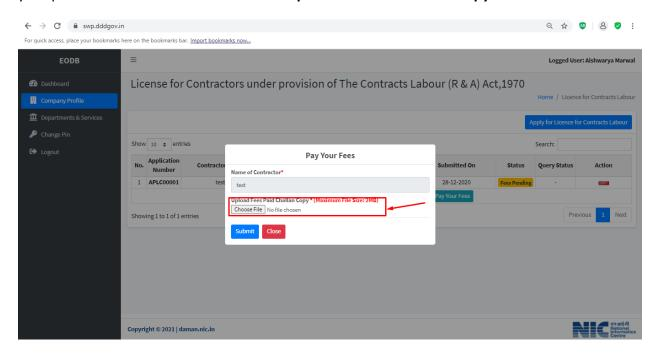
8. Click on Form I to view your application.



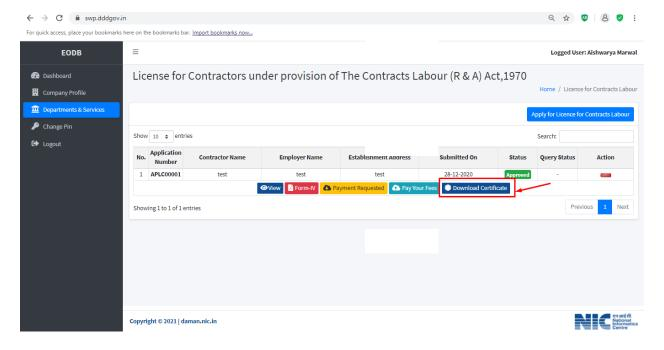
9. For the payment of application fees, you have to pay the challan which will be send from the admin side after the approval of application. You can check that by clicking on the "action" button and click on "Pay Your Fees".



10. After that, click on "pay your fees" option and popup box will open where you can upload your paid challan fees and then Click on "Upload Fees Paid Challan Copy".



11. After uploading the paid challan copy, you can download the final certificate after getting approval from the Department.



12. Then Download your final signed certificate for the "the License for Contractors under provision of The Contracts Labour (R & A) Act,1970".

