

# Consolidated Consent and Authorisation – New/Renewal under the Water (Prevention and Control of Pollution) Act 1974 and Air (Prevention and Control of Pollution) Act 1981 and Hazardous and other wastes management and Trance boundary Rule, 2016

1	Name of Approval / NOC /	Consolidated Conse	nt and Authorisation		
	Licence – New/Renewal under (Prevention and Control of Figure 1974 and Air (Prevention are				
			and Hazardous and		
		,	gement and Trance		
		boundary Rule, 2016			
2	Competent authority	Pollution Control Committee			
3	Applicability criteria	Every industry or manufacturing units			
4	Stage	Pre-operation & Ren	ewal		
5	Timelines	90 Days			
6	Document required	and Control o 3. Comprehensi 4. Manufacturing flow diagram machineries. 5. Self-certified o showing capit 6. Details of efflu with flow diag 7. Details of haz generation, Si disposal.	nd Control of 1974. the Air (Prevention f Pollution) Act 1981. ve project report. g process along with and list of declaration letter al investment. uent treatment plant ram. ardous waste torage and mode of		
		establishment and condition stipulated by other statutory agencies / bodies.			
7	Procedure for getting licence	Login to the p     (ddnocmms.n     credentials.     Fill all the info     Submit fees w	ic.in) with User rmation.		
		acknowledgement receipt.  4. Approval by authority.			
		5. Download certificate from			
		ddnocmms.ni			
8	Fees and Mode of Payment	Capital investment	Consent fees per		
			year under water		
			Act and Air Act (to		
		100 Crore and above	be paid separately)		
		50 Crore to 100	1,50,000/- 90,000/-		
		30 CIOIE 10 100	30,000/-		

		Crore 10 crore to 50 Crore 5 Crore to 10 Crore 1 Crore to 5 Crore 60 Lakh to 1 Crore 10 Lakh to 60 Lakh Below 10 Lakh	60,000/- 15,000/- 7500/- 3000/- 1500/- 300/-
9	Validity of Licence	5 Year for Red and Industry.     15 Years for Gree Industry.     Only intimation re Category Industry.	nd Orange Category en Category quired for White

# Online Consent Management & Monitoring System

a web based application for Consent Management developed by NIC, Cell, Ministry of Environment & Forest.

# Daman& DIU-OCMMS

**User Manual for Industries** 



# Daman & Diu-OCMMS

Online Consent Management & Monitoring System is a web based application for Consent Management developed for the PCC (Daman & Diu and Dadra Nagar Haveli Pollution Control Committee) by NIC, Cell, Ministry of Environment & Forest. The process for of **Industry User** is mentioned in this manual.

### Features of OCMMS

- Unified Global online application/ portal
- Role based application access
- Multi-level Security Enabled System
- Online Industry Registration
- Online Submission of Application, Approval, Clarification and other activities for CTE, CTO for all category of Industries / Institutions

### Online industry registration

Industry registration is an online feature; which will enable Industry applicant to register himself online to use the application for applying for Consents (CTE/CTO), Authorization and other features. Using this Industry will be able to generate the user temporary name and password, which he needs to use within the stipulated time. Once Industry uses the temporary user name and password for Consent Application; documents/details provided with this will be validated and user name will be confirmed and made available to him for future use. If Industry fails to use the temporary user name within the given time frame, then this user name will be deleted from the database and applicant will have to re-register himself to use the online application.



### URL: ddnocmms.nic.in

User are advised to browse this site using Google Chrome browser for trouble free filing.



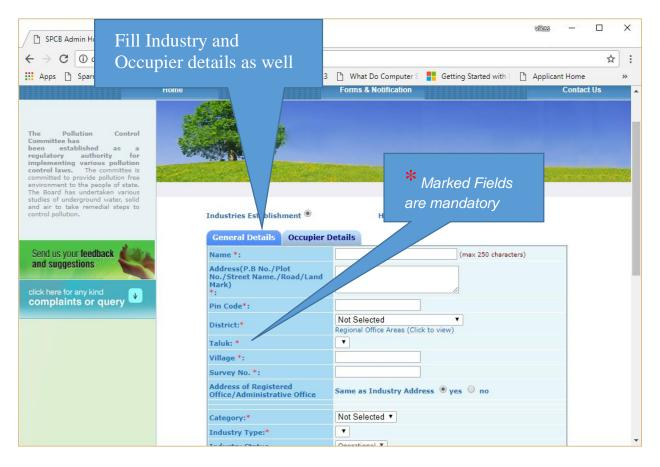
#### **Screen Shot: Home Page**

- Click "New Industry Registration"
- New Registration form will be displayed.
- > For industry User should select from the following



- User fills the asked information and click "Submit".
- Once submitted, System will validate the input data.
- ➤ If data is incorrect or mandatory filled not filled then system will prompt user to correct the information.

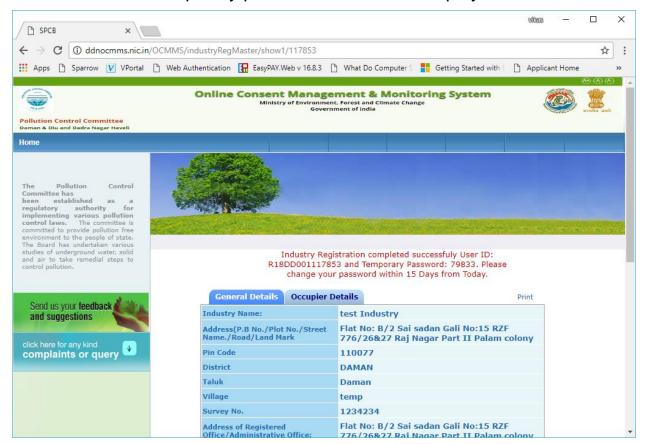




Dadra Nagar Haveli Notification No.PCC/DMN/13-(Part- IV)/98-99/2014-15/1200 dated: 09/10/2015	DNH Notification 2015		After filling the mandatory Industry and Occupier
EIA Notification, 2006	EIA Notification 2006		Details, save it
Cost of Land (Rs in Lakhs) *:	Delhi	0 lakh	Details, save it
Cost of Building (Rs in Lakhs) *:	0	0 lakh	
Cost of Plant & Machinery (Rs in Lakhs) *:	0	0 lakh	
Gross Fixed Capital Investment including cost of Land, Building, Plant & Machinery without Depreciation*:	0	(Rs in Lakhs)	
Scale of Industry *:			
Management:	Individual	▼	
Phone Number *:	987195528	(std code ar	no)
Fax No. With Code:		(fax code a	no)
e-mail Address * :	vkb.nic@gmail.com	(e.g. info@abc.com)	
Whether Cess Paying :	● NO ○ YES		
Fields ma	arked * are mandatory		
		Save	Reset

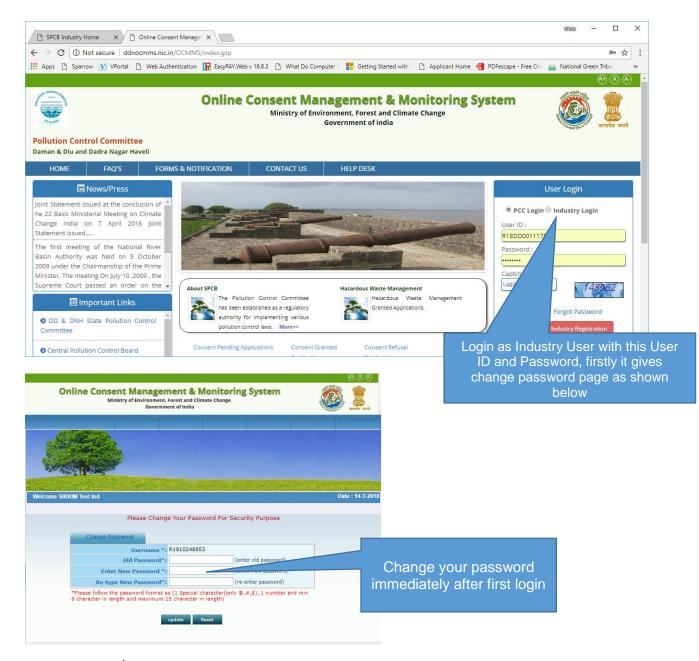


If data filled by applicant is correct then System will generate user name and Temporary password and will be displayed on screen.





### Login Process

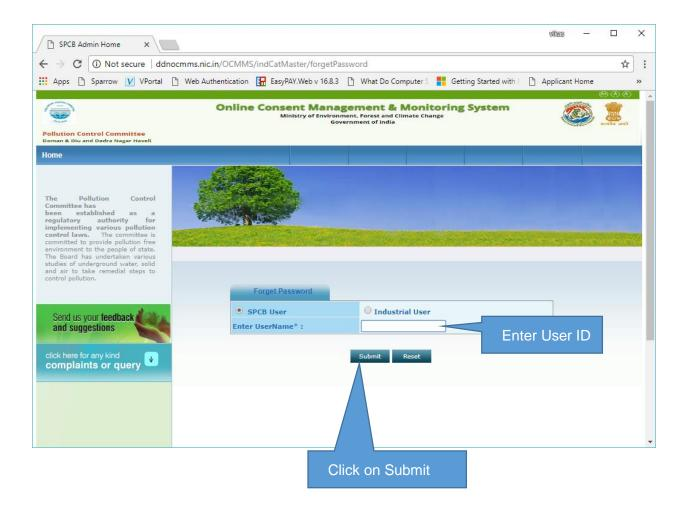


- Enter system generated password in old password.
- Enter the new password of minimum 8 characters size having at least 1 character, 1 digit and 1 special character (@, #, \$ only).
- Password should not be a last 5 password.
- After changing password successfully, you can login in to OCMMS by selecting radio button Industry and entering user id, password and Captcha code.
- Maximum 3 times you can enter wrong password, after that your account locks.
- Only way to unlock it is doing forget password.

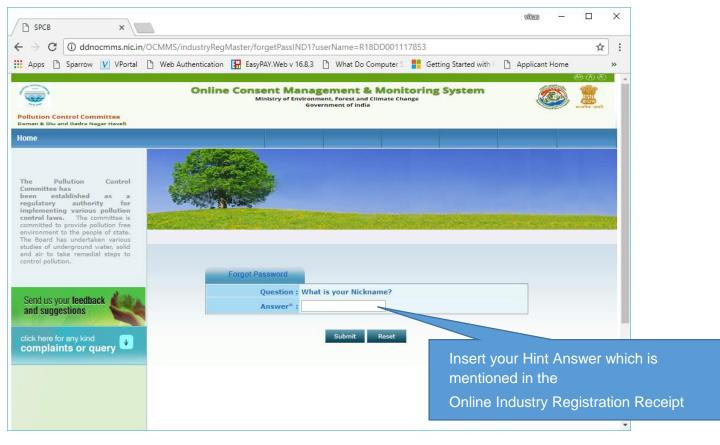


### Steps for reset forgotten password

- i. Click on Forget Password link on Homepage.
- ii. Click on Industry User
- iii. Enter User ID and then click on submit.
- iv. Enter Hint Answer of Hint question and then click on submit.
- After entering correct password it gives password change page, Enter new password and confirm it same.
- vi. Then you created a new Password.





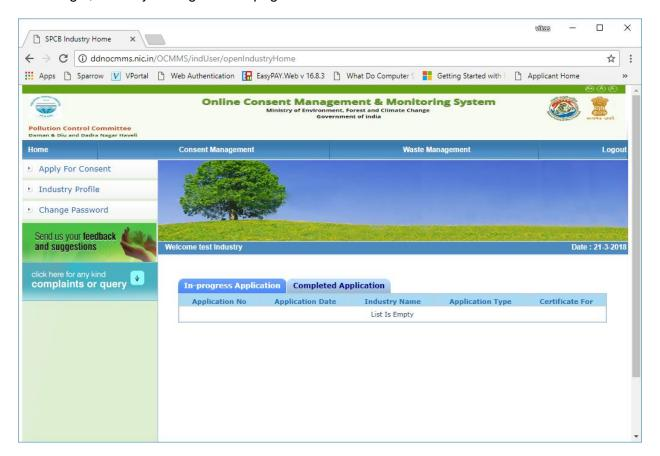


Address:	c-8 Sarvodaya Nagar City: Bareilly Tehsil: new post office District:east sikkim Pin:987987			
Phone Number :	625626-9456625626			
Fax Number :	-			
Mobile No :	9456625626			
E-Mail:	er.kumarsrms@gmail.com			
Password Recovery Details				
Hint Question:	What is your Nickname?			
Answer:	test			



### Features of Industry User:

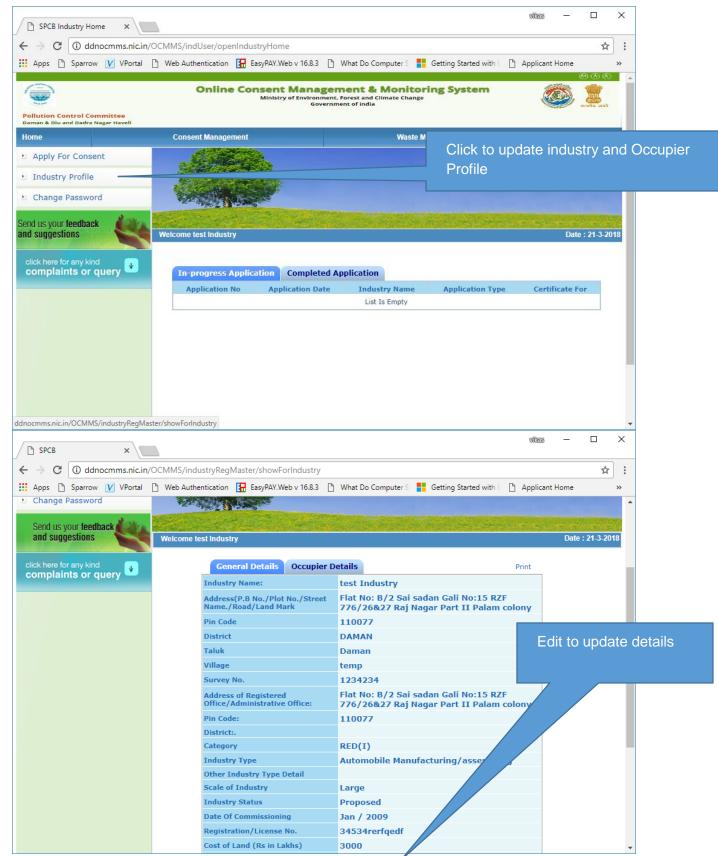
After Login, Industry User get home page like below



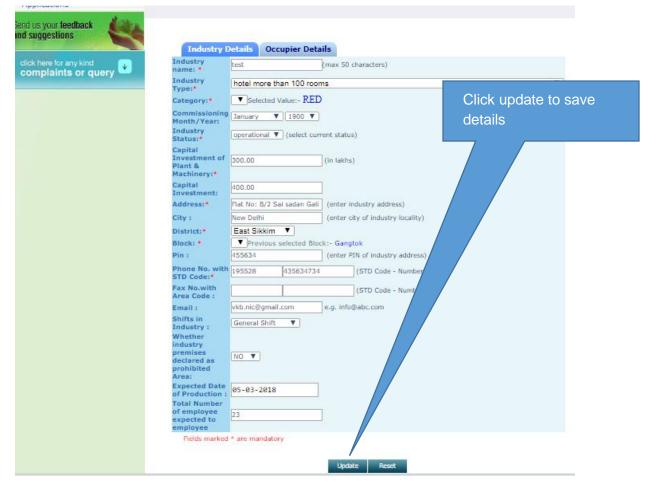
#### Modules for Industry User

- a. Consent Management
- b. Waste Management
- c. Apply for Consent
- d. Industry Profile
- e. Change Password



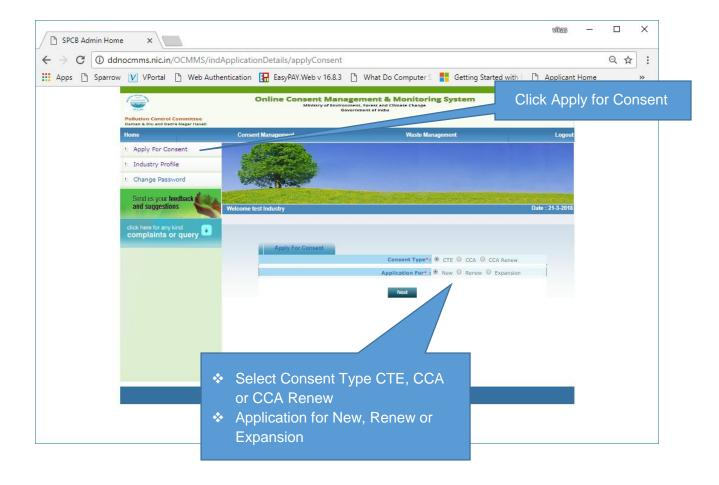








### Apply Consent

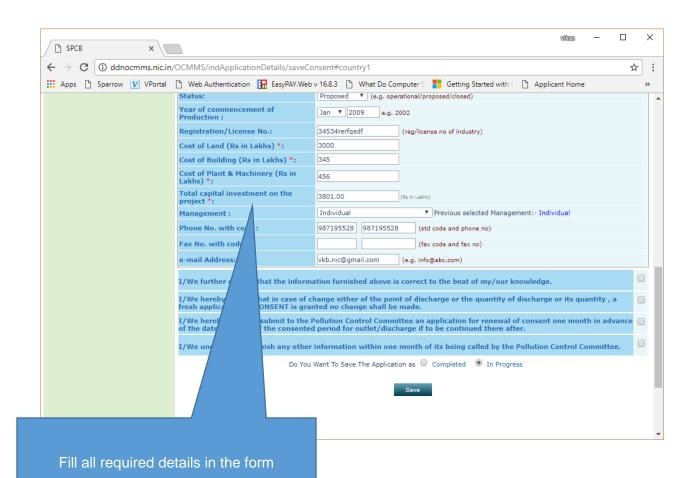






Click on each tabs and fill all the required information

Marked fields are mandatory







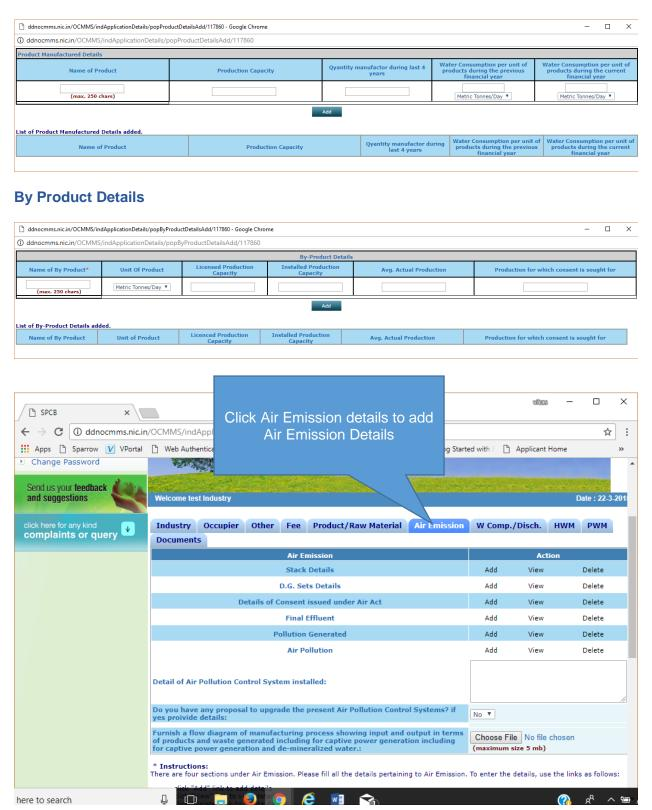


### For add Product Details



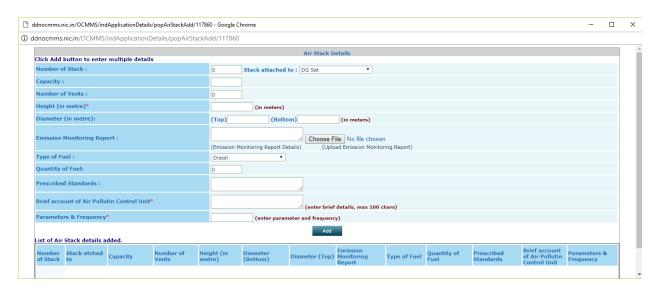


#### **Product Manufactured Details**

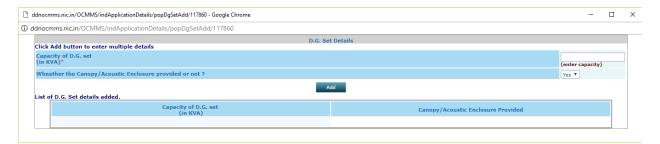




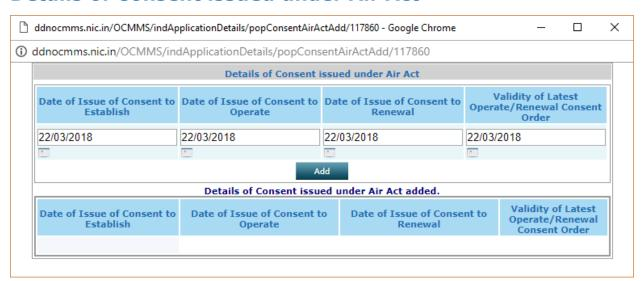
#### **Stack Details**



#### **DG Set Details**

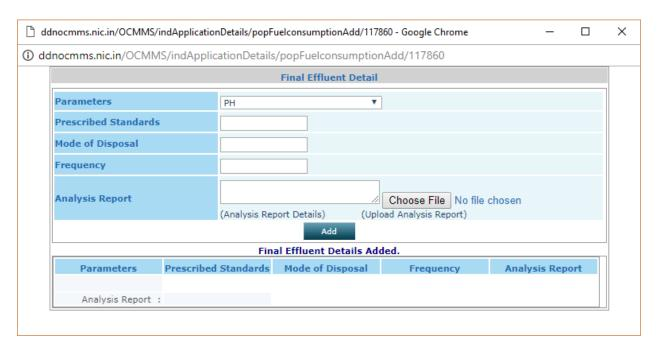


#### **Details of Consent issued under Air Act**

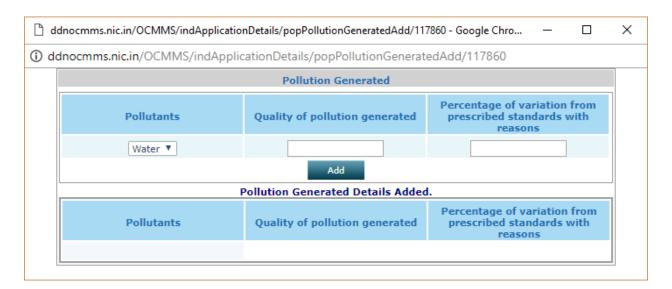




#### **Final Effluent Details**

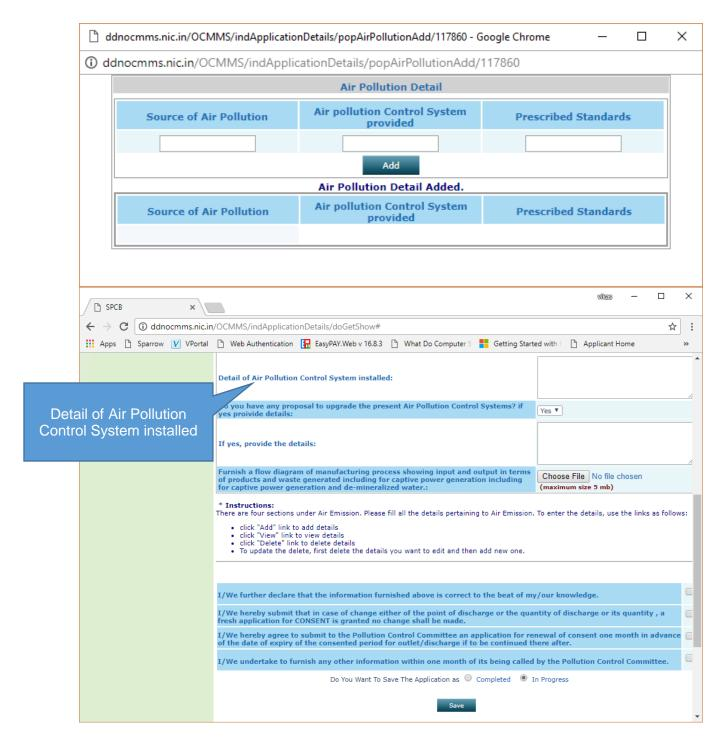


#### **Pollution Generated**





#### **Air Pollution Details**



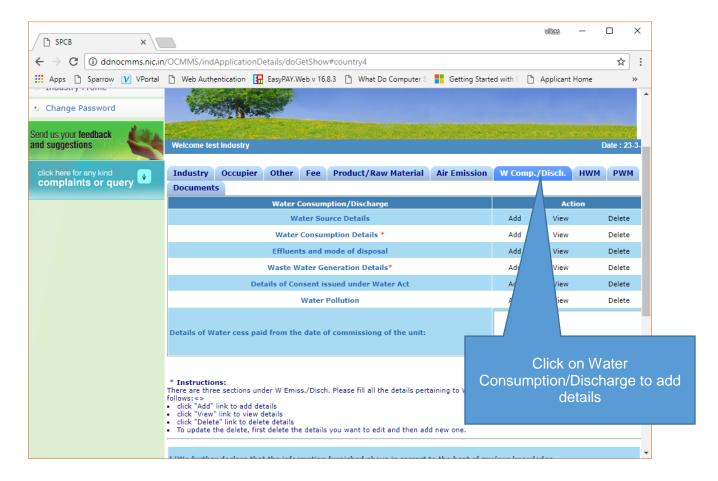
**Waste Consumption Details** 



	ivi, indrippireditions etails,	/popWaterConsum	nptionDetails — 🗆	×
① 164.100.163.18/SI	KKIM/indApplication[	Details/popWate	erConsumptionDetailsAdd/4	Ф
	Water Cons	umption Detail	s	
Source	ce Consumption		Quantity (KL/D)	
Domestic	C ▼			
	_	Add		
Water Consumption Source				
Consumption	Quantity (KL/D)			
Effluent Gene	eration Detai	ls		
	eration Detai		ionDetailsAd — 🗆	×
2 164.100.163.18/SIKKI	M/indApplicationDetails	/popWaterGenerat	ionDetailsAd — □ erGenerationDetailsAdd/4898	
164.100.163.18/SIKKI 164.100.163.18/SI	M/indApplicationDetails,	/popWaterGenerat		
164.100.163.18/SIKKI	M/indApplicationDetails, KKIM/indApplicationI tity (KL/D): 0	/popWaterGenerat	er Generation Details Add/4898	
164.100.163.18/SIKKI 164.100.163.18/SI Total Source Quan	M/indApplicationDetails, KKIM/indApplicationI tity (KL/D): 0	/popWaterGenerati Details/popWate	er Generation Details Add/4898	
164.100.163.18/SIKKI  164.100.163.18/SI  Total Source Quan  Source G	M/indApplicationDetails, KKIM/indApplicationI tity (KL/D): 0 Effluent Ger	/popWaterGenerati Details/popWate	erGenerationDetailsAdd/4898 s ter Generation Quantity	
164.100.163.18/SIKKI  164.100.163.18/SI  Total Source Quan  Source G	M/indApplicationDetails, KKIM/indApplicationI tity (KL/D): 0 Effluent Gereneration	/popWaterGenerati Details/popWate	erGenerationDetailsAdd/4898 s ter Generation Quantity	
164.100.163.18/SIKKI  164.100.163.18/SI  Total Source Quan  Source G	M/indApplicationDetails, KKIM/indApplicationI tity (KL/D): 0 Effluent Gereneration	/popWaterGeneration Details/popWate neration Detail Waste Wa	erGenerationDetailsAdd/4898 s ter Generation Quantity	
164.100.163.18/SIKKI  164.100.163.18/SIKKI  Total Source Quant  Source G	M/indApplicationDetails, KKIM/indApplicationI tity (KL/D): 0 Effluent Ger eneration	/popWaterGeneration Details/popWate neration Detail Waste Wa	erGenerationDetailsAdd/4898 s ter Generation Quantity	
164.100.163.18/SI Total Source Quan	M/indApplicationDetails, KKIM/indApplicationI tity (KL/D): 0 Effluent Ger eneration  T Details added. Was Generat	/popWaterGeneration Detail  Waste Wa  Add  te Water ion Quantity	erGenerationDetailsAdd/4898 s ter Generation Quantity	
164.100.163.18/SIKKI  164.100.163.18/SIKKI  Total Source Quant  Source Generation	M/indApplicationDetails, KKIM/indApplicationI tity (KL/D): 0 Effluent Ger eneration  T Details added. Was Generat	/popWaterGeneration Details/popWater neration Detail Waste Wa  Add	erGenerationDetailsAdd/4898 s ter Generation Quantity	

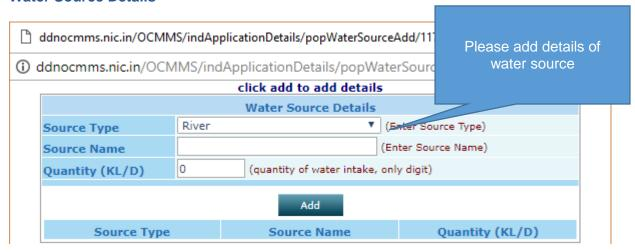


#### Water Consumption/Discharge

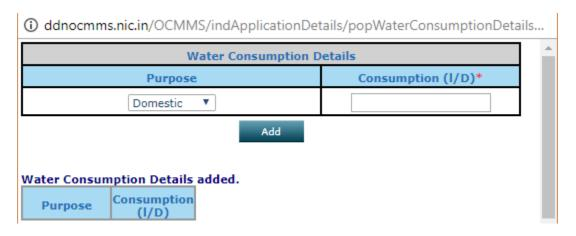




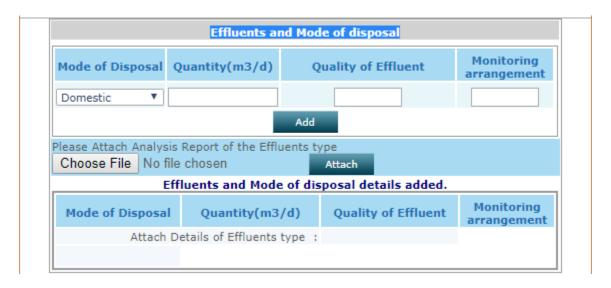
#### **Water Source Details**



#### **Water Consumption Details**

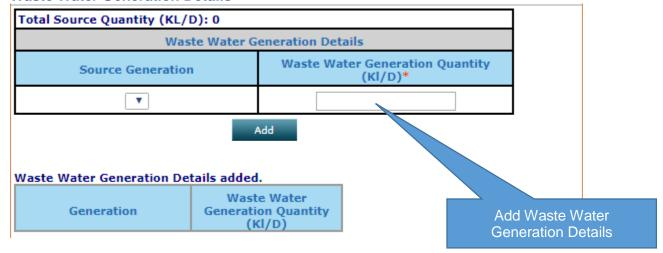


#### **Effluents and Mode of disposal**

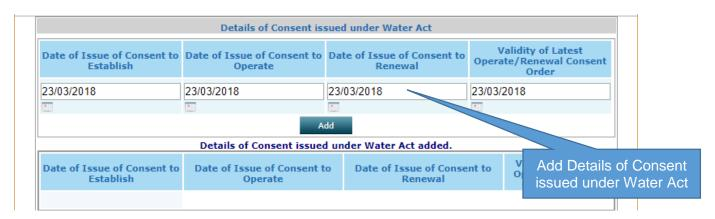




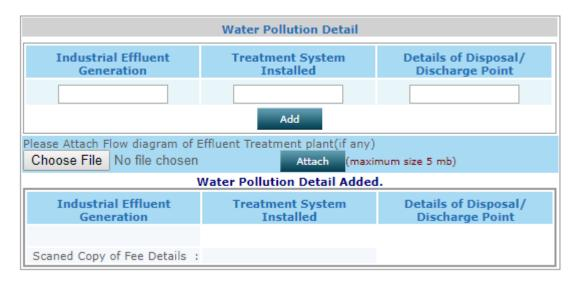
#### **Waste Water Generation Details**



#### **Details of Consent issued under Water Act**

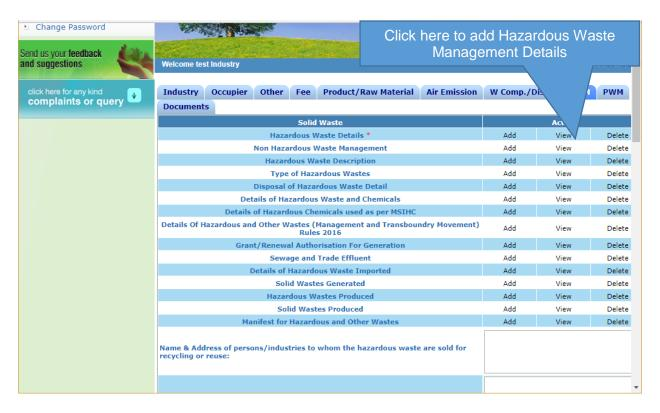


#### **Water Pollution details**

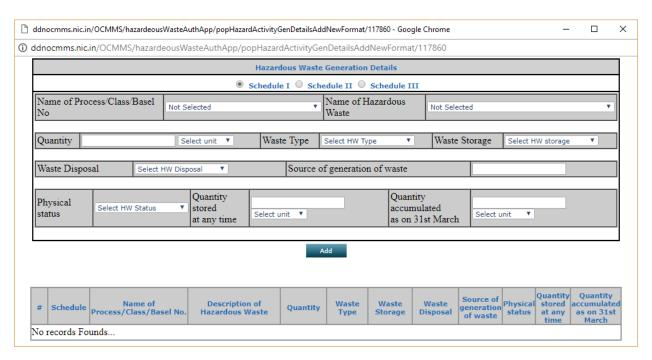




### Hazardous Waste Management



#### **Hazardous Waste Generation Details**





Non Hazardous Waste Management

	ddnocmms.nic.in/OCMMS/indApplicationDetails/popNonhazardouswasteAdd/ – 🗆 🗙								
(i) (	① ddnocmms.nic.in/OCMMS/indApplicationDetails/popNonhazardouswasteAdd/117860								
	Non Hazardous Waste Management								
	Name Quantity* Method of Disposal*								
	Add								
	Non Hazardous Waste Management Details added.								
	Name Quantity Method of Disposal								

#### **Hazardous Waste Description**

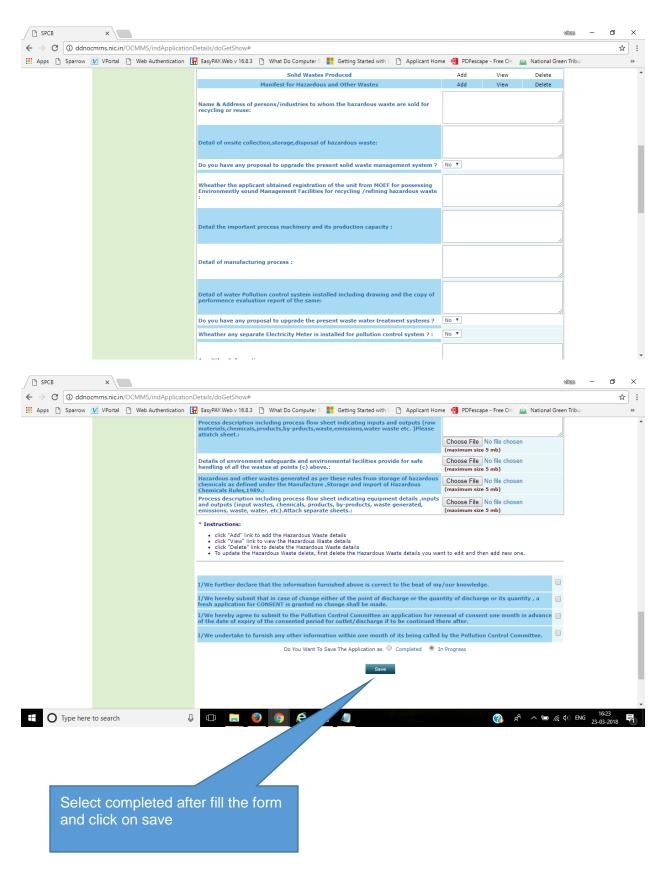


#### **Type of Hazardous Waste Description**

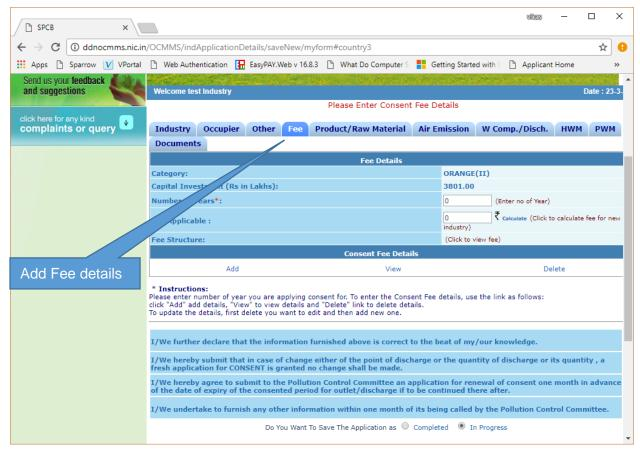


Fill all the relevant details as displayed above



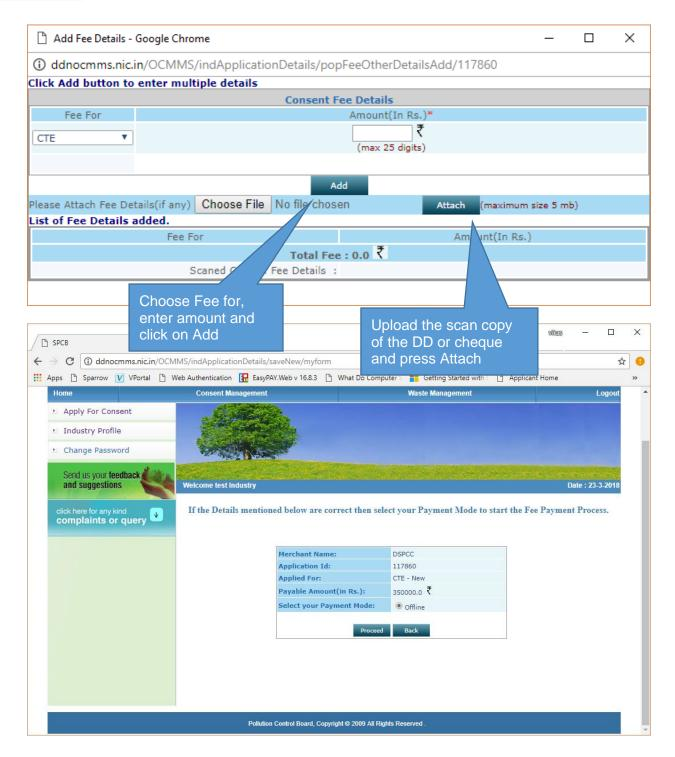






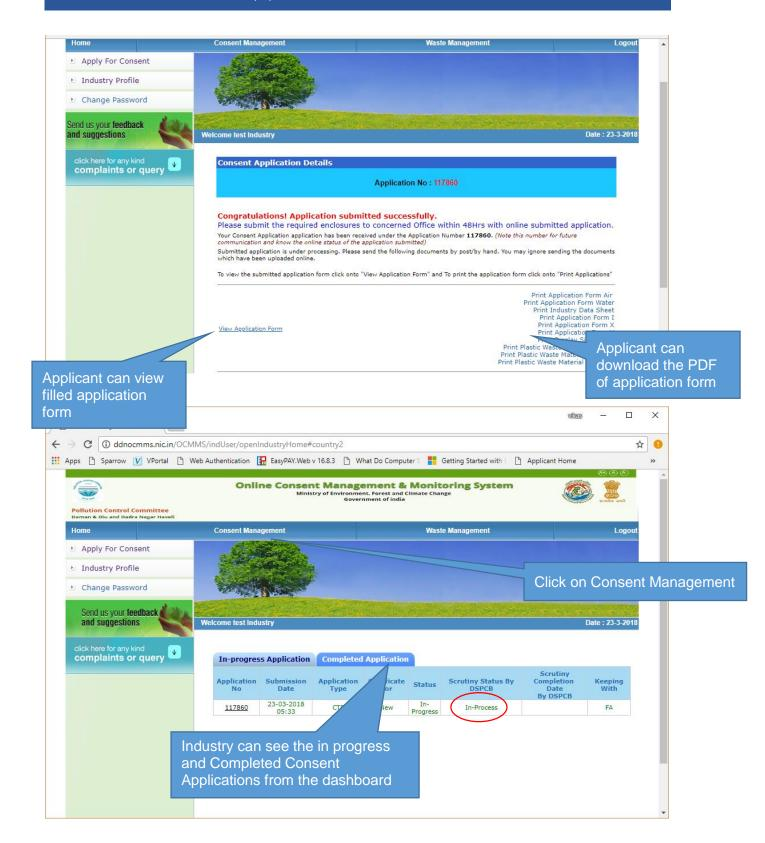
and suggestions	Welcome test Industry					Date : 23	
			Please Enter Consent	Fee Details			
click here for any kind complaints or query	Industry Occupier	Other Fee	Product/Raw Material	Air Emission	W Comp./Disch.	HWM PWM	
	Documents						
			Fee Details				
	Category:			ORANGE			
	Capital Investment (Rs	in Lakhs):		3801.00			
	Number of Years*:			02	(Enter no of Year)		
Enter no of Years and	- Applicable :			240000 industry)	Calculate (Click to	o calculate fee for n	
click on calculate	Fee Structure:	Fee Structure:			(Click to view fee)		
		Consent Fee Details					
	Add		View		De	lete	
	"Add" add details, "V	iew" to view details	consent for. To enter the Cons and "Delete" link to delete deta edit and then add new one.		e the link as follows:		
	I/We further declare th	I/We further declare that the information furnished above is correct to the beat of my/our knowledge.					
Click on Add to add		I/We hereby submit that in case of change either of the point of discharge or the quantity of discharge or its quantity , a fresh application for CONSENT is granted no change shall be made.					
Consent Fee details		I/We hereby agree to submit to the Pollution Control Committee an application for renewal of consent one month in advance of the date of expiry of the consented period for outlet/discharge if to be continued there after.					
	I/We undertake to furn	ish any other info	rmation within one month of	f its being called	by the Pollution Cont	trol Committee.	
		Do You Want	To Save The Application as	Completed   Ir	n Progress		



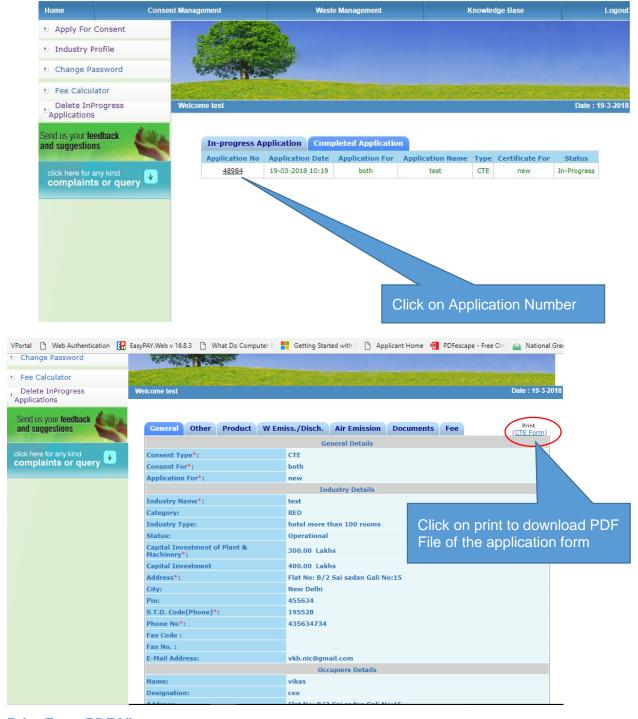




### Take Printout of Application Form

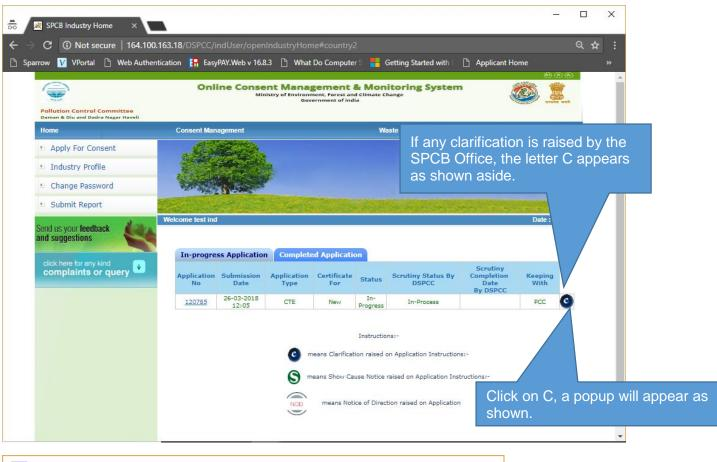


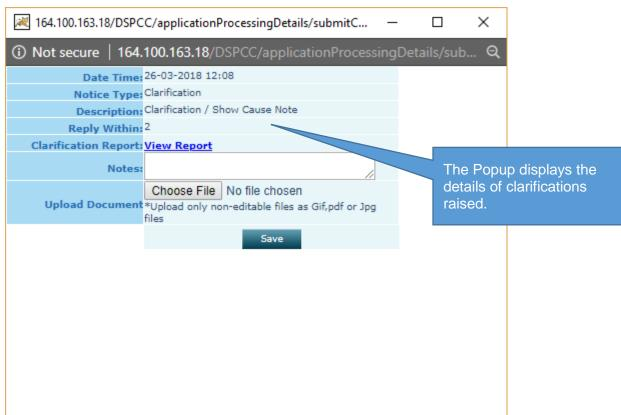




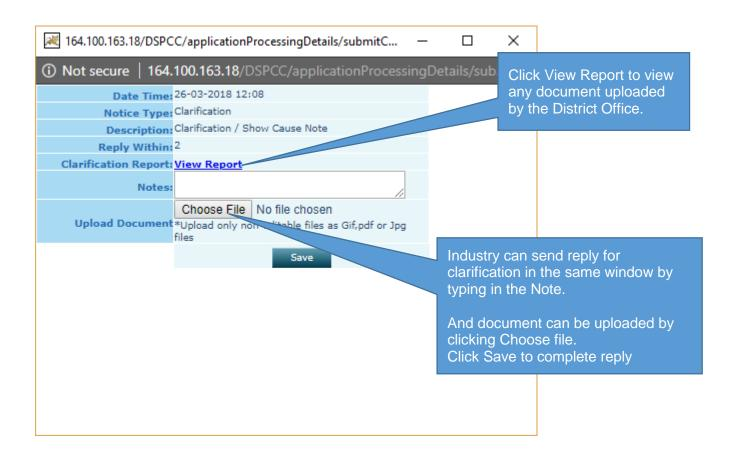
**Print Form PDF View** 



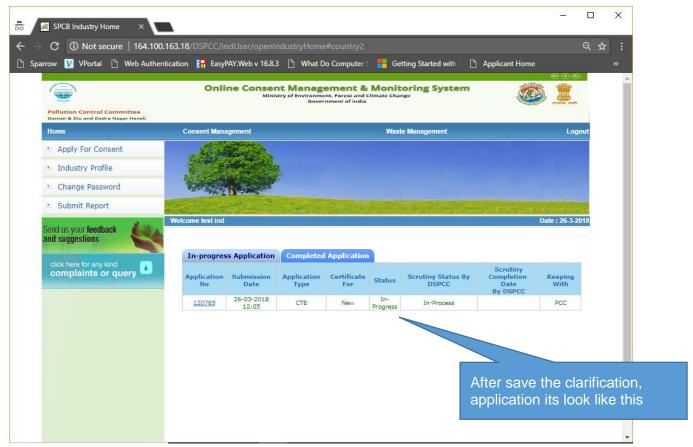




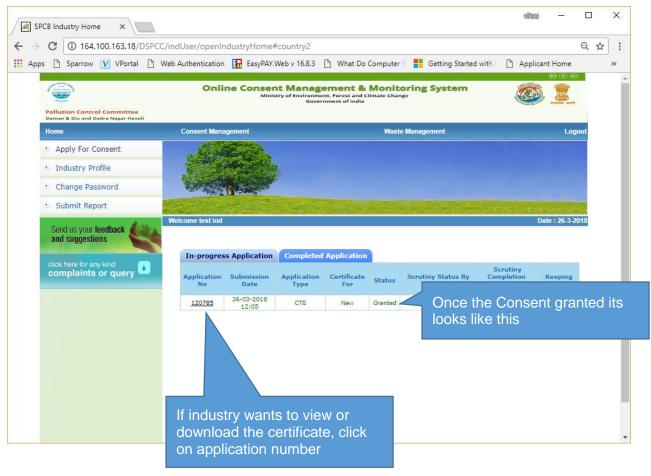




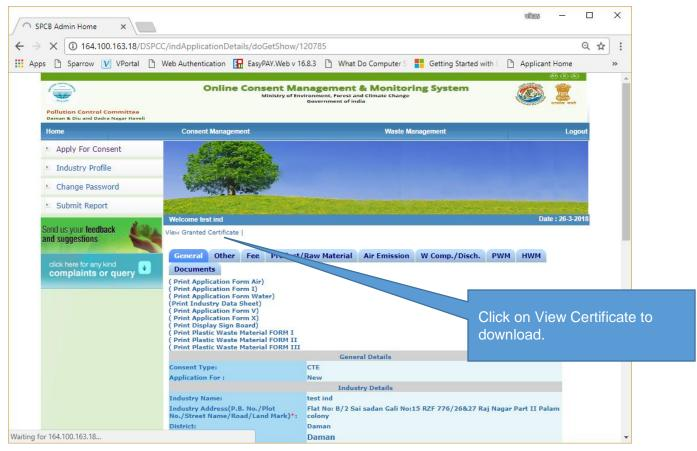














### Delete In-Process Application

If applicant wants to delete any application which is in progress state. There is an option to delete those unwanted application.

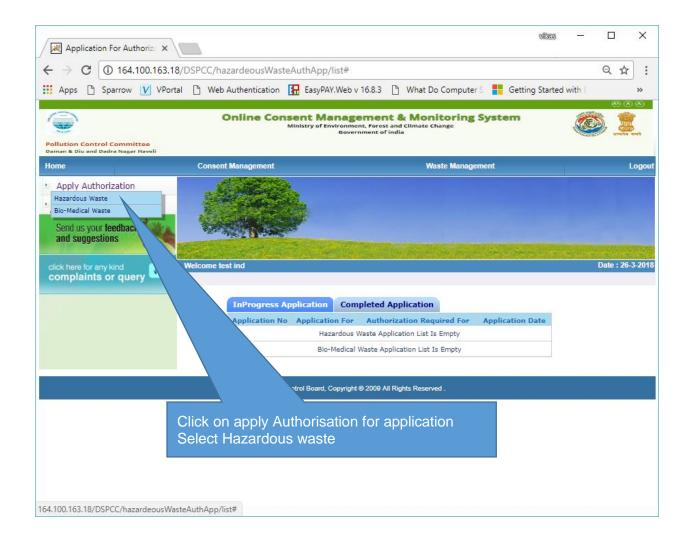




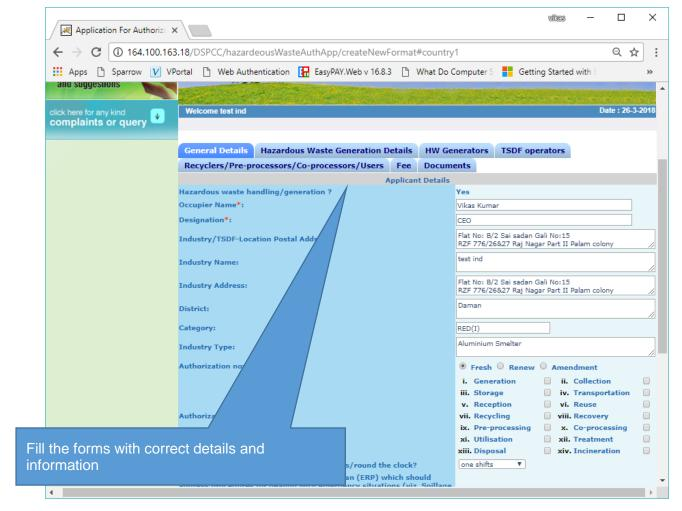
Select the desired application to delete



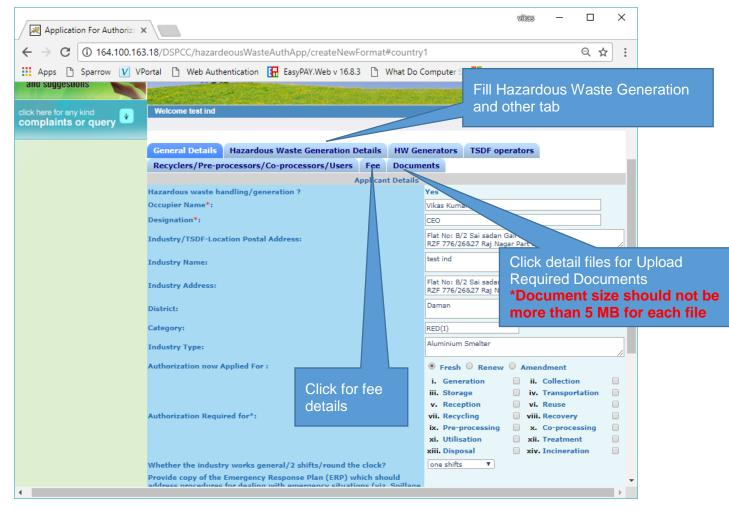
# Waste Management- Apply Authorization for Hazardous waste



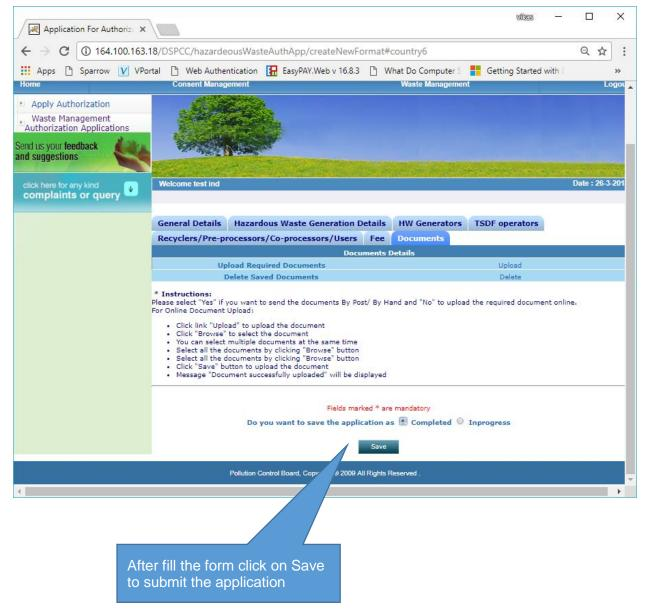












After filling the complete form click on submit button to submit the application same as consent application submit mentioned on page no. 26-27.

### Thank You